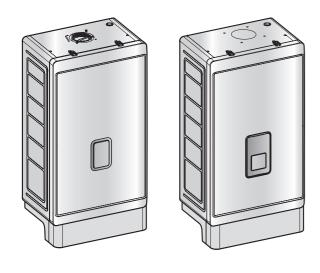
## MNAVIEN

**Condensing Combi Boiler** 

## **Pipe Cover Installation Manual**



#### Model

NCB300-28K	NC
NCB300-30K	NC
NCB300-37K	NC
NCB300-41K	NC

CB500-1S+/30k CB500-1S+/32k CB500-2S/37K CB500-2S+/41K 20060417A

# DANGER

- If the information in these instructions is not followed exactly, a fire or explosion may result, causing property damage, personal injury, or death.
- Installation and service must be performed by a qualified installer, service agency or the gas supplier.

#### 

Do not store or use gasoline or other flammable liquids near this boiler. Doing so may result in fire or explosion.

This kit must be installed by a qualified installer in accordance with these instructions and all applicable codes and requirements of the authorities having jurisdiction.

Keep this manual near the boiler for future reference whenever maintenance or service is required. The following safety symbols are used in this manual.

Read and follow all safety instructions in this manual precisely to avoid unsafe operating conditions, fire, explosion, property damage, personal injury, or death.

# DANGER

Indicates an imminently hazardous situation which, if not avoided, could result in severe injury or death.

#### 

Indicates a potentially hazardous situation which, if not avoided, could result in injury or death.

#### 

Indicates a potentially hazardous situation that, if not avoided, could result in property damage.

### **Required Tool**

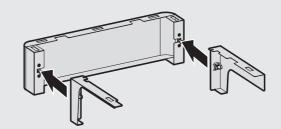


### Included Items

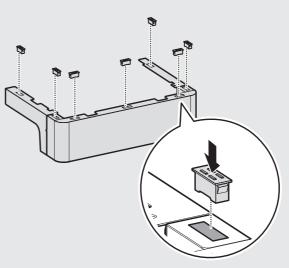
	and the second s	
Left Side Cover	Right Side Cover	Front Cover
Self Drilling Screws (2 EA) & Magnets (7 EA)	Installation Manual	

### **Installing Pipe Cover**

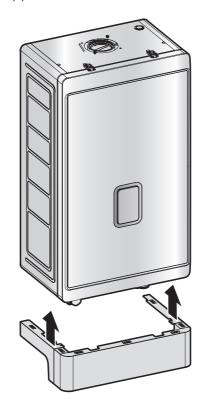
1. Attach the left and right side covers to the front cover.



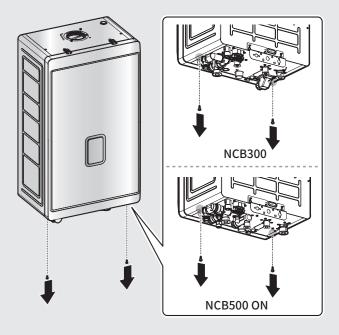
2. Insert seven magnets into the assembled pipe cover holes.



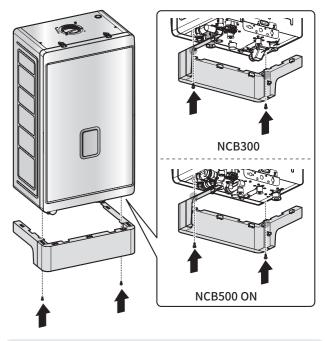
- 3
- 4. Attach the pipe cover to the bottom of the boiler.



3. Remove the two screws at the bottom of the boiler.



5. Properly align the pipe cover with the bottom of the boiler, and then fasten the two screws (previously removed from the boiler) or use spare screws to secure the pipe cover to the boiler.



# MNAVIEN

Navien LTD Building 2, Guildford Business Park, Guildford, GU2 8XG TEL 0344 332 2323 www.navien.co.uk